

Sealed Inverted Bucket Steam Traps for use with Pipeline Connectors PC **UIB30**

Description

The UIB30 is a sealed inverted bucket steam trap for either horizontal or vertical installation (with the cover hanging downwards). When installed with a suitable pipeline connector (available separately from GESTRA) the UIB can easily and simply be removed without breaking into the pipeline, thus speeding up trap replacement with minimal system downtime. Pipeline connectors are available with screwed, socket weld and flanged end connections.

The cover is also available with the option of a threaded base port to allow drainage.

Optional extras

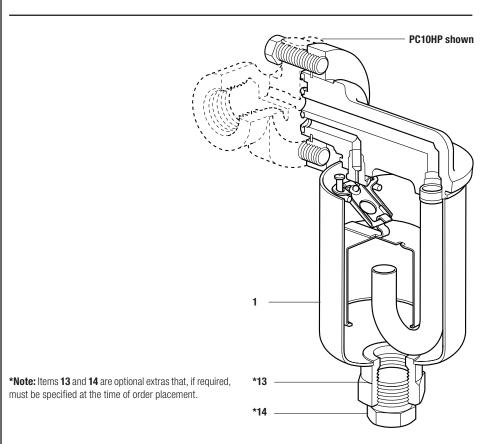
The cover (1) is also available with a threaded drain plug and connection (13 + 14) in %" NPT, 12" NPT or 12" BSP to allow for drainage. If this option is required it must be specified at the time of order placement.

Standards

This product fully complies with the requirements of the Pressure Equipment Directive (PED).

Certification

This product is available with certification to EN 10204 3.1. **Note:** All certification/inspection requirements must be stated at the time of order placement.



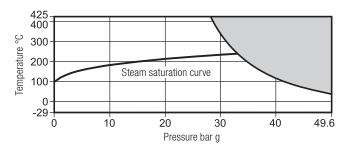
Pipeline connector options

The UIB can be fitted to a variety of pipeline connectors including:

The old can be fitted to a variety of pipeline confidences including.					
PC10HP	Straight connector	ASME 600			
PC20	+ 'Y' type strainer	ASME 300			
PC3_	+ 1 piston isolation valve	ASME 600			
PC4_	+ 2 piston isolation valves	ASME 600			

For more information see the relevant Data Sheets.

Pressure/temperature limits (ISO 6552)

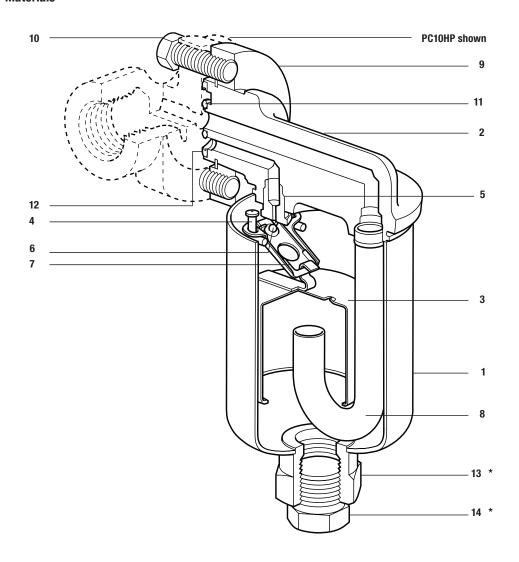


Body de	sign conditions			ASME 300
PMA	Maximum allowable pressure			49.6 bar g @ 38 °C
TMA	Maximum allowable temperature			425 °C @ 28 bar g
Minimur	m allowable temperature			-29 °C
PMO	Maximum operating pressure for saturated	steam service		32 bar g
TMO	Maximum operating temperature			425 °C @ 28 bar g
	m operating temperature or lower operating temperatures consult GES	TRA		0°C
		30.0 bar	UIB30/4	
		20.0 bar	UIB30/5	
Δ PMX	Maximum differential pressure	12.0 bar	UIB30/6	
		4.0 bar	UIB30/8	
		1.5 bar	UIB30/12	

The product **must not** be used in this region.

Note: The model of pipeline connector and connections selected will dictate the maximum operating limits of the complete assembly. Reference the specific pipeline connector Technical Information sheet as detailed in 'Pipeline connector options'.

Materials



No.	Part	Material	
1	Cover	Stainless steel	ASTM A240 Gr. 304
2	Body	Stainless steel	ASTM A182 F304
3	Bucket	Stainless steel	1.4301
4	Pivot pin	Stainless steel	1.4301
5	Valve seat	Stainless steel	440B
6	Valve	Stainless steel	440B
7	Valve lever	Stainless steel	1.4301
8	Internal tube	Stainless steel	1.4306
9	Flange	Alloy steel - ELNP	ASTM A193 B7
10	Connector screw	Steel	ASTM A193 B7
11	Inlet gasket	Cranbita/Chainless steel laminate	AICL OO 4 obvio
12	Outlet gasket	Graphite/Stainless steel laminate	AISI 304 strip
13*	Drain connection	Stainless steel	ASTM A182 F304/F304L
14*	Drain plug	Stainless steel - ELNP	ASTM A479 316

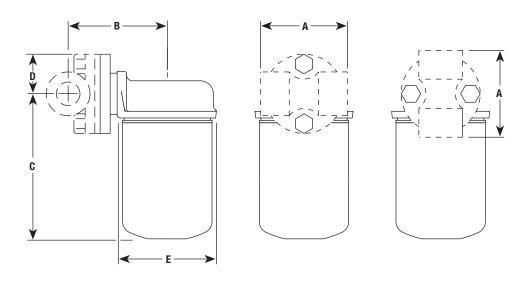
*Note:

Items **13** and **14** are optional extras that, if required, must be specified at the time of order placement.

Dimensions/weights (approximate) in mm and kg

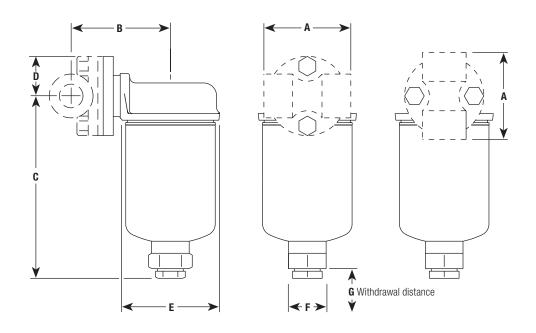
UIB30 and UIB30 + PC10HP

	A B C		C	D	E	Weight		
Size			UIB30	UIB30H			UIB30	UIB30 + PC10HP
DN15 - ½"	61.5	88	124.5	159.0	33.5	83	1.70	2.30
DN20 - ¾"	73.5	86	124.5	159.0	33.5	83	1.70	2.40
DN25 - 1"	90.0	89	124.5	159.0	33.5	83	1.70	2.40



UIB30 and UIB30 with optional drain plug + PC10HP

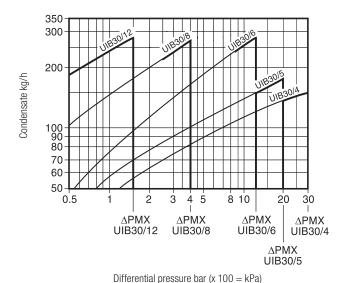
	Α	В	(C	D	E	F	G	We	ight
Size			UIB30	UIB30H				Plug withdrawal distance	UIB30	UIB30 + PC10HP
DN15 - 1/2"	61.5	88	158	192	33.5	83	32	20	1.90	2.50
DN20 - ¾"	73.5	86	158	192	33.5	83	32	20	1.90	2.60
DN25 - 1"	90.0	89	158	192	33.5	83	32	20	1.90	2.60

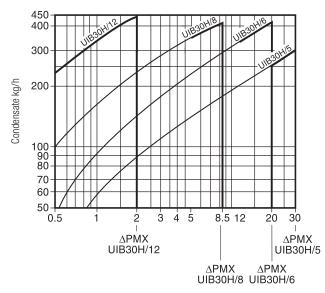


Capacities

Note: The trap should be selected for the most appropriate working pressure differential and not on the basis of load.

For example: 80 kg/h at 7 bar differential should be handled with the UIB30/7 and not the UIB30/4.





Differential pressure bar (x 100 = kPa)

How to order

The UIB30 is supplied in two parts:-

		PC10HP	Standard connection
1.	The swivel pipeline connector	PC20	+ 'Y' type strainer
		PC3_	+ 1 integral ISO valve
		PC4_	+ 2 integral ISO valves

2. The UIB30 trap complete with inner and outer gaskets and two connector screws.

How to order example:

1 off ½" PC10HP swivel connector having screwed NPT connections for use with a UIB30/4 sealed inverted bucket steam trap.

1 off UIB30/4 sealed inverted bucket steam trap complete with gaskets and connector screws.

or

Note: Any optional extras need to be specified at the

time of order placement.

1 off UIB30/4 sealed inverted bucket steam trap with a 1/2" NPT drain plug and connection, complete with gaskets and connector screws.

Safety information, installation and maintenance

For full details see the Original Installation Instructions supplied with the product.

Installation note:

The pipeline connector can be installed in either horizontal or vertical pipework.

Disposal:

The UIB30 trap unit is manufactured from stainless steel and is therefore totally recyclable. No ecological hazard is anticipated with the disposal of this product provided due care is taken.

Spare parts

The spare parts available are shown in heavy outline. Parts drawn in a grey line are not supplied as spares.

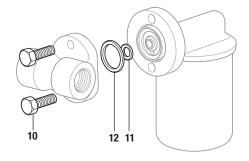
Available spares

Connector screw and gasket set

How to order spares

Always order spares by using the description given in the column headed 'Available spares' and state the type of trap.

Example: 1 - Connector screw and gasket set for a GESTRA UIB30 sealed inverted bucket steam trap.



Recommended tightening torques

Item	Part	or mm	N m
10	Connector screws	9/16	33

10, 11, 12

GESTRA AG

Münchener Straße 77, 28215 Bremen, Germany Telefon +49 421 3503-0, Telefax +49 421 3503-393 E-mail info@de.gestra.com, Web www.gestra.com

